## **POVERTY, NOT THE POOR**

#### David Brady UC Riverside & WZB Berlin Social Science Center

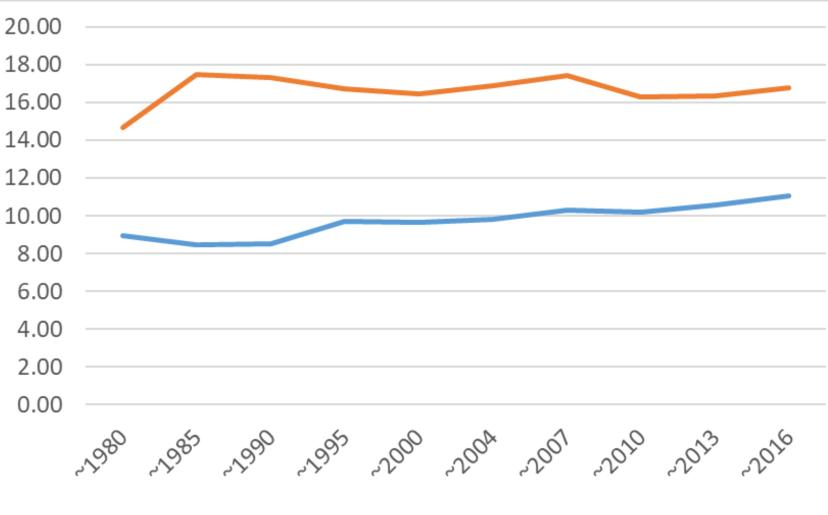
October 16, 2020

## **The Problem of Persons**

"The idea that poverty is a problem of persons—that it results from moral, cultural, or biological inadequacies—has dominated discussions of poverty for well over two hundred years and given us the enduring idea of the undeserving poor."

Michael Katz (2013: 269) The Undeserving Poor

#### U.S. Has Always Had Systemically High Poverty (Source: LIS)



Average of Other Rich Democracies

## Outline

- 1. Understanding of THE POOR is Dominated by Individualistic Problem of Persons
  - a) Fixing the Poor: Behavioral Explanations
  - **b)** Dramatizing the Poor: Emotive Samples
- 2. Political Theories: Better Understanding of Systemically High POVERTY

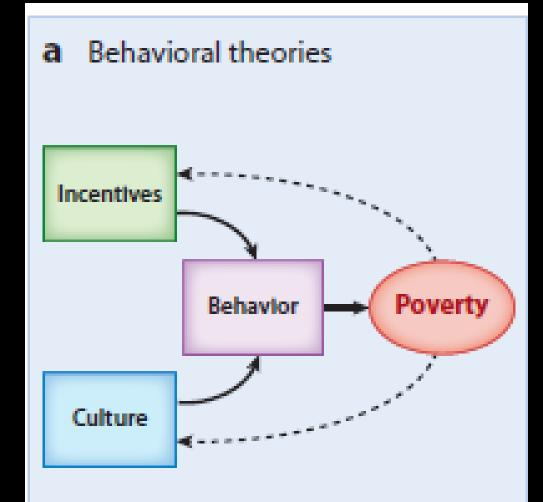
## FIXING THE POOR: BEHAVIORAL EXPLANATIONS

#### **Behavioralism Dominates From Right to Left**

- Tanner (2014) "We have a pretty good idea of how to get out of poverty and how to stay out of poverty. Number one is, finish school. . .Number two is, if you're a woman and you're not married, don't have a baby. . .And number three is jobs."
- AEI-Brookings (2015) Consensus Plan for Reducing Poverty and Restoring the American Dream: Marriage & Delayed Parenthood, Employment & Education
- Sawhill's Success Sequence (2003) "Those who graduate from high school, wait until marriage to have children, limit the size of their families, and work full-time will not be poor."
- Fragile Families: Why Low-income Couples Fail to Contracept, Conceive Children Out of Wedlock, and Fail to Get Married

## Behavioral Theories (Brady 2019)

- Individual Behavior is the <u>KEY</u> Mechanism
- Behavior Caused by Incentives, Culture & Maybe Traits
- Poverty Has Feedback Effects
  - Bad Incentives (e.g. Traps)
  - Intergenerational Cultural Reproduction
  - Wear & Tear on Traits (e.g. Health, Cognitive Burden, Present Bias)



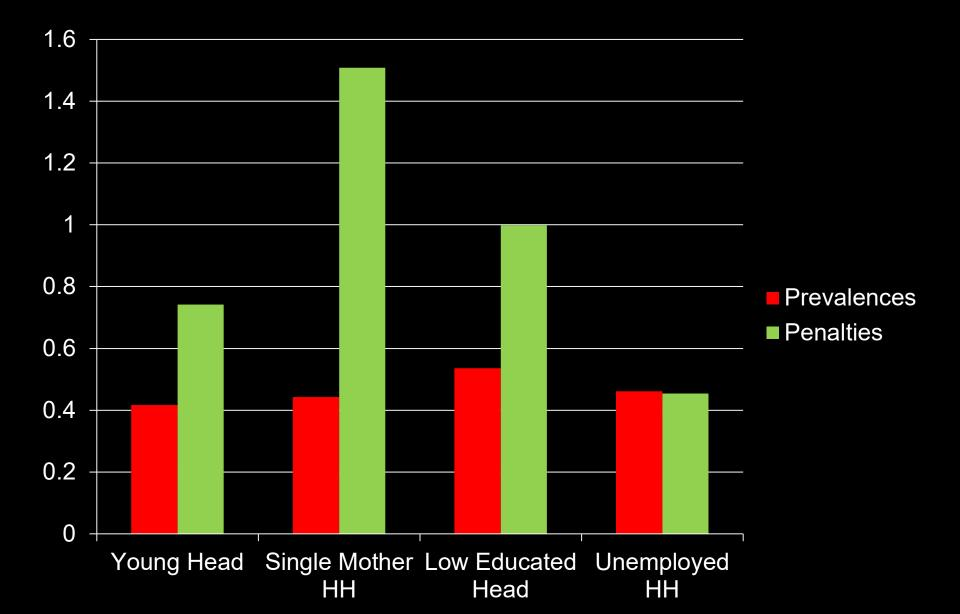
#### **Problems of Behavioral Theories**

- Set Aside Obvious Problems
  - Not Compared Against Alternative Theories, Lack of Comparative Research Designs, Hopeless Endogeneity
- Focus On Essential Problems
  - 1. Behavior -> Poverty Is Unreliable
  - 2. Prevalence of Bad Behavior Cannot Explain Systemic Patterns at Macro-Level
  - 3. Ignores Political Moderation of Penalties

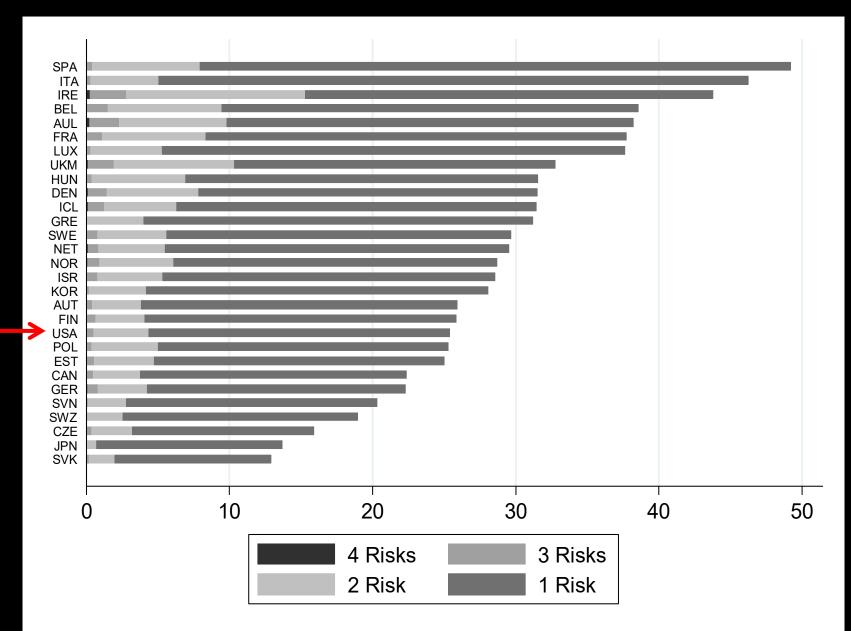
#### The Prevalences & Penalties (PP) Framework (w/ Finnigan & Huebgen)

- Framework for Scrutinizing Four Paramount Risks
  - Single Motherhood, Unemployment, Young Headship, Low Education
- Prevalence
  - The Share of Population with a Poverty-Increasing Characteristic
  - Mostly Behavior
- Penalties
  - Increased Probability of Poverty Associated with Risk
  - Mostly Politics

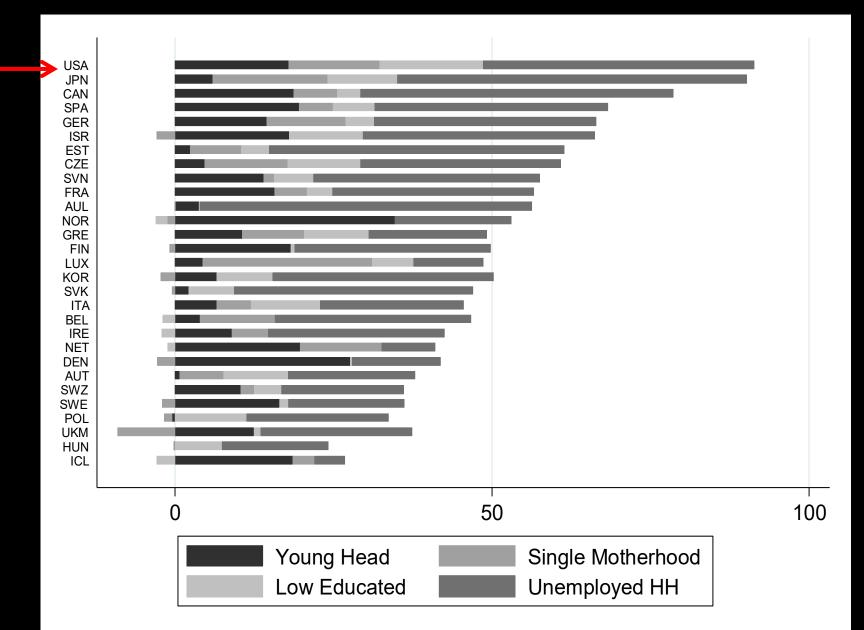
#### **Coefficients of Variation for Prevalences and Penalties**



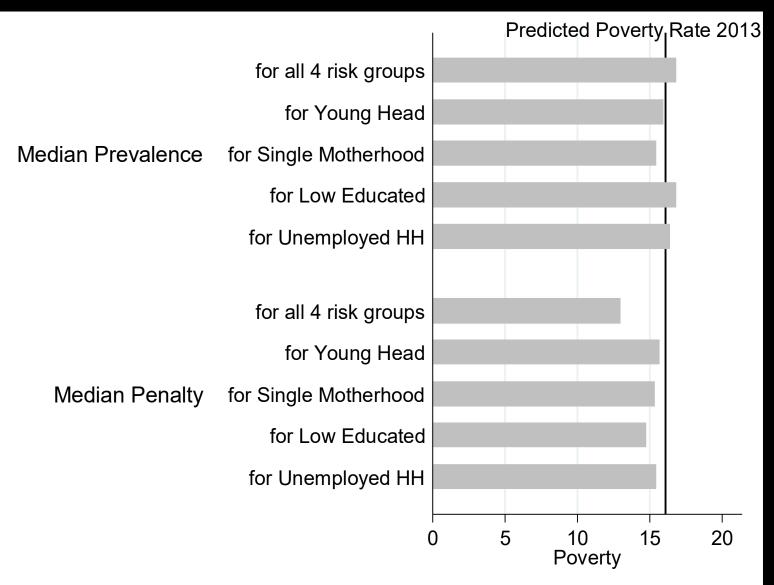
#### **PREVALENCES OF RISKS**



#### **PENALTIES FOR RISKS**



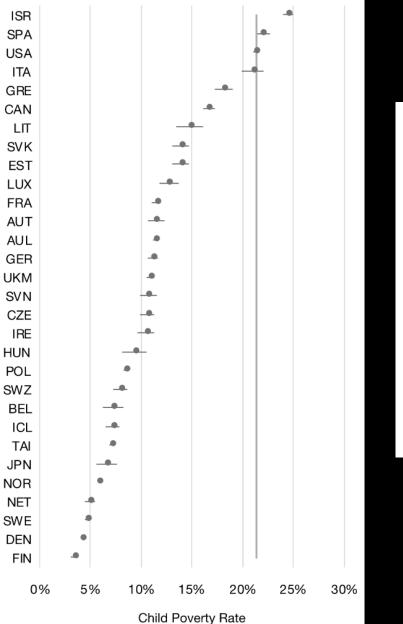
#### What Would Happen to US Poverty If We Had Cross-National Median Prevalences or Penalties?

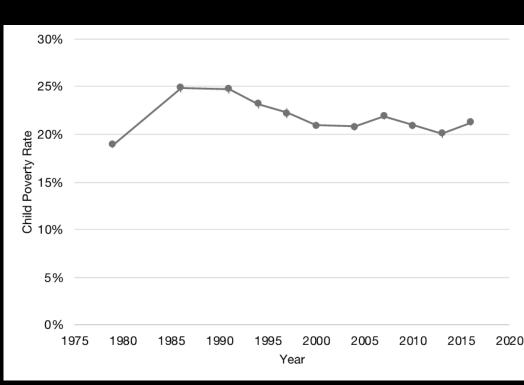


# BUT, Surely Single Motherhood Explains Why the U.S. Has High Child Poverty (w/ Baker & Finnigan)

- Garfinkel & McLanahan (1986) "New American Dilemma"
- Wilson (1987): "The rise of female-headed families has had dire social and economic consequences because these families are far more vulnerable to poverty than other types of families."
- Ellwood and Jencks (2004): "Those whose primary goal is to reduce child poverty should mainly worry about the increased proportion of children living with only one adult."
- How Much Lower Would U.S. Child Poverty Be With a Lower Prevalence of Single Motherhood?

## The U.S. Has Systemically High Child Poverty

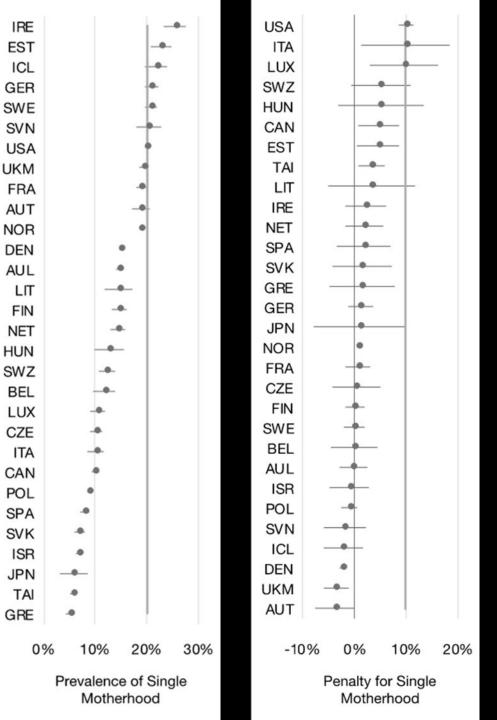




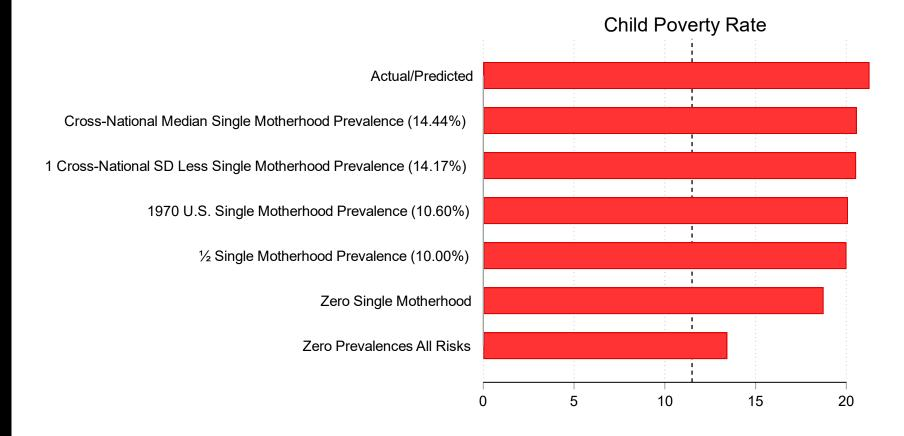
Single Motherhood <u>Among Children</u> in 30 Rich Democracies

U.S. Has 7<sup>th</sup> Highest <u>PREVALENCE</u> (20.0); BUT There Is Little Variation (CV .41)

U.S. Ranks 1<sup>st</sup> in <u>PENALTY</u> (9.97); AND Variation is Larger (CV 2.07); 23 of 30 Not Significantly Positive



#### What Would U.S. Child Poverty <u>RATE</u> Be With Counterfactual Prevalences?




Vertical Line: Mean Child Poverty Rate Across 30 Rich Democracies


#### What Would Happen to BLACK, LATINO & WHITE Child Poverty <u>RATES</u> with Counterfactual Prevalences?


	Whites	Blacks	Latinos				
Prevalence of Single Motherhood	14.68	44.34	21.90				
(%)							
Penalties for Single Motherhood	9.19	6.97	12.75				
(%)							
Child Poverty Rates (%)							
Model Predicted	13.42	35.52	32.51				
1970 U.S. Single Motherhood	12.85	32.74	30.98				
Prevalence							
Cross-National Median Single	13.38	33.06	31.50				
Motherhood Prevalence							
Zero Single Motherhood	11.39	31.90	29.55				


#### Note: Mean Child Poverty Rate Across 30 Rich Democracies is 11.5%

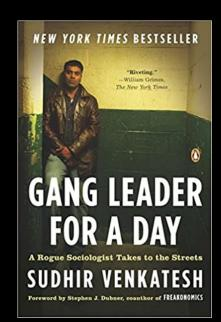
## DRAMATIZING THE POOR: EMOTIVE SAMPLES














KATHRYN J. EDIN AND H. LUKE SHAEFER







## Moral Outrage > Theory of Causes

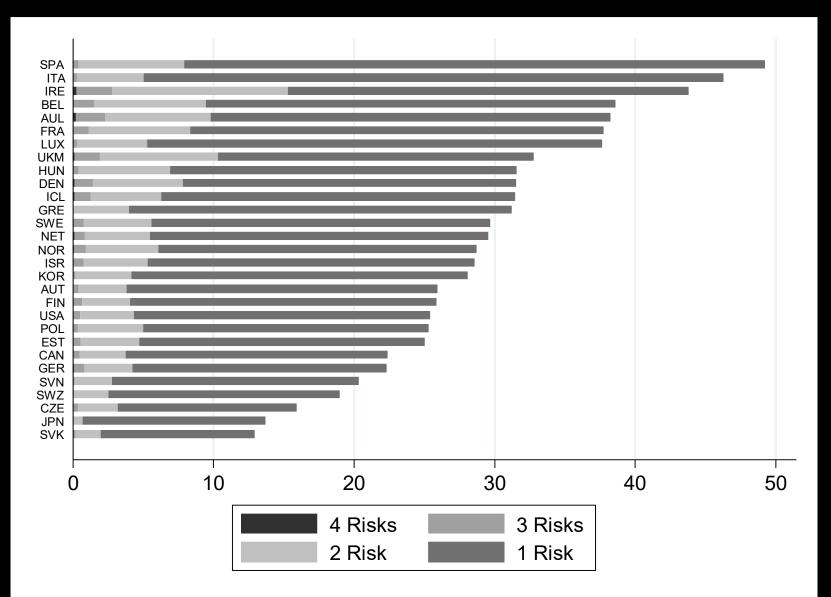
#### Desmond & Western (2018) Annual Review of Soc.

- "Poverty is Morally Urgent. . .an Affront to Dignity"
- \* "Esteeming dignity encourages a humanizing social analysis, where researchers are sensitized to the capacity for love, creativity, and imagination in their subjects. The principle of human dignity also shifts the poverty debate away from income redistribution."

Focus on Individual Lived Experiences, NOT Systemic High Poverty


- Symptoms, Not Causes (e.g. Eviction)
- Overrepresent the Unrepresentative Poor
- Exaggerate & Mischaracterize Poverty
- Omit Effective Social Policies
- **Fuels the Fallacy of Intractability**

#### **OVERREPRESENTATION: PREVALENCE OF <u>4</u> RISKS** (Brady, Finnigan & Huebgen 2017)

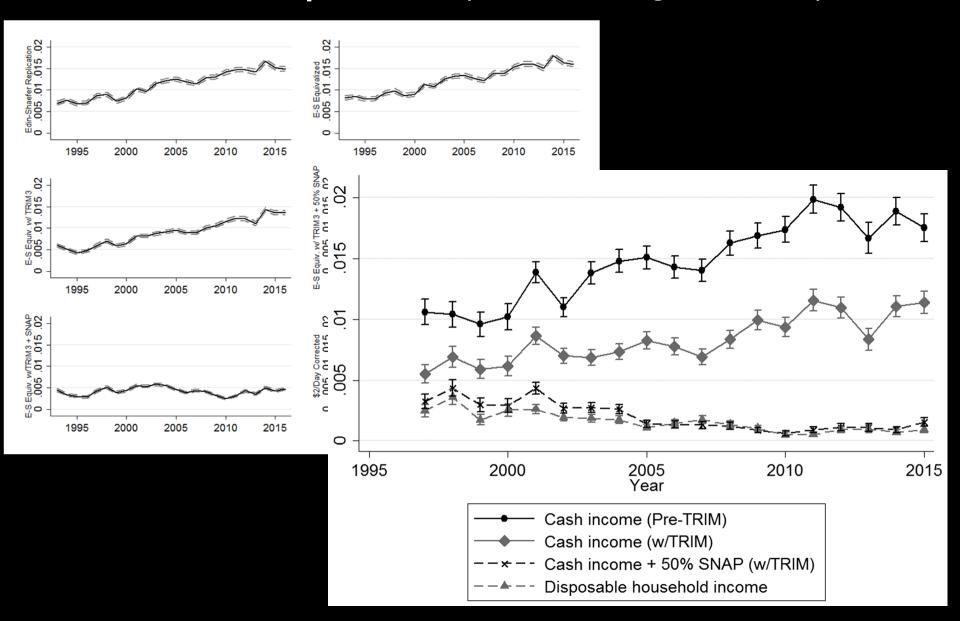


## Exaggerate & Mischaracterize: \$2 a Day

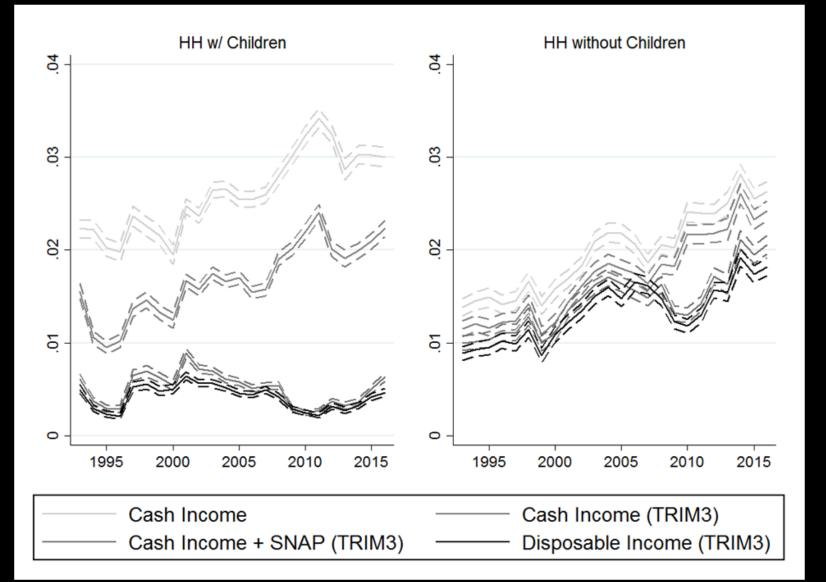
- "1.65 million households with 3.55 million children were living in extreme poverty in a given month. . .constituting 4.3 percent of all nonelderly households with children. The prevalence of extreme poverty has risen sharply since 1996, particularly among those most affected by the 1996 welfare reform."
- 1996-2011: 152.9% Growth Overall, 48% Growth for Children, 67.9% Growth for Single Female-Headed HHs, >300% Growth in Raw # of Children
- Less Than \$2/Day in <u>Cash Income</u>



## Realities of Extreme Poverty (w/ Parolin): Edin & Shaefer Replications (left: Overall, right: Children)



#### Realities of Extreme Poverty (w/ Parolin): <10% of Median WITH and WITHOUT SNAP



#### Realities of Extreme Poverty (w/ Parolin): Composition of Children = Immigrants Not Single Mothers

#### Table 1: Characteristics of children living in extreme poverty (2011–2015)

	Two dollar per day	CI +/-	10% median	CI +/-	10% of 1997 median	Cl +/-
Born outside US	56.9%	8.3%	28.8%	4.4%	32.2%	1.3%
HH head is non-citizen	72.9%	7.4%	57.9%	4.6%	61.1%	1.8%
Single mother HH	13.5%	6.1%	31.1%	4.2%	28.8%	1.9%
Single father HH	3.0%	3.4%	9.6%	2.6%	7.4%	1.1%
Jobless HH	67.2%	7.7%	57.3%	4.6%	56.7%	1.9%
HH head low education	38.1%	8.2%	57.4%	4.7%	56.3%	1.8%
HH head under 25	5.3%	4.0%	13.7%	2.9%	12.1%	1.4%
Received TANF during year	0.0%	0.0%	7.1%	2.7%	6.5%	1.5%
Received SNAP during year	14.6%	7.3%	61.3%	4.6%	55.9%	1.3%
Share of children	0.08%	0.01%	0.31%	0.03%	0.26%	0.03%
and the last of the						

#### **Overrepresentation & Intractability: Homelessness**

- National Point in Time Homeless Count in 2019 Was 567,715; But Let's Assume 1,000,000
  - Highly Visible in Affluent Parts of California Cities; Not Segregated Away Like Most of Poverty
- 0.26% of US Population
- 1.8% of <u>the POOR</u>
- \$2,500/month UBI for Each Homeless Person: \$30 Billion
- 20% Deduction on Pass Through Income: \$35 Billion
- Qualified Dividends Deduction: \$31 Billion
- Home Mortgage Interest Tax Deduction: \$25 Billion

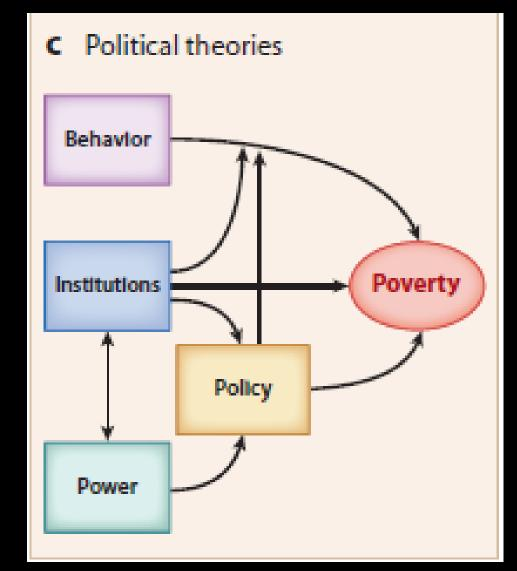
## Rather Than Problem of Persons, Systemic High Poverty Results from Game of Musical Chairs

"Picture a game with ten players, but only eight chairs. When the music stops, who's most likely to be left standing? It will be those who are at a disadvantage in terms of competing for the available chairs (less agility, reduced speed, a bad position when the music stops, and so on). However, given that the game is structured in a way such that two players are bound to lose, these individual attributes only explain who loses, not why there are losers in the first place. Ultimately, there are simply not enough chairs for those playing the game. The critical mistake that's been made in the past is that we've equated the question of who loses at the game with the question of why the game inevitably produces losers. They are, in fact, distinct and separate questions."

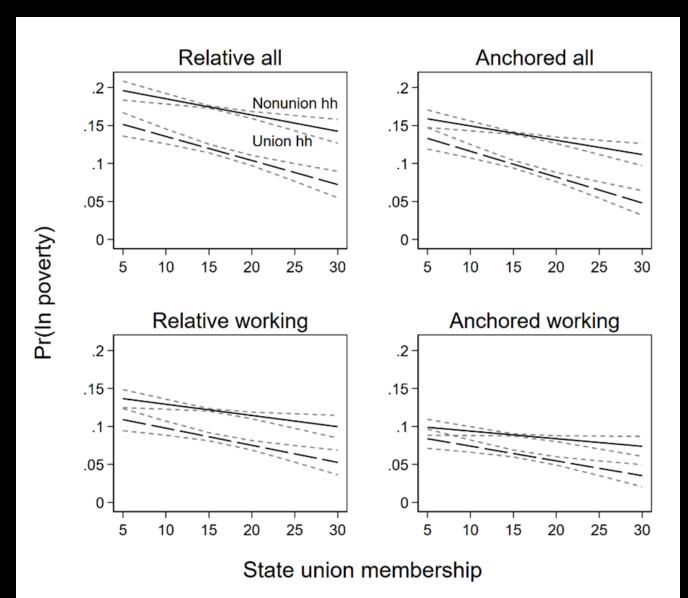
Mark Rank (2011)

## Political Theories (Brady 2019)

- Power & Institutions
  Cause Policy, Which
  Causes Poverty
- Policies ModerateBehavior -> Poverty
- Institutions Also
  Directly Influence
  Poverty & Moderate
  Behavior



## F.E.I.S. Models: Predicted Poverty By HH Union Membership & State Unionization (w/ VanHeuvelen)



## Conclusions

- Focus on Why U.S. Has Systemically High Poverty, Not the Poor As Problem of Persons
- Fixing the Poor & Dramatizing the Poor Are Wrong Direction for Addressing Poverty
- Political Theories Are Better Direction
- Other Potential Parts of (Unwritten) Book
  - **Why Cultural Explanations Remain a Dead End**
  - Intergenerational "Cycle" of Poverty
  - Dynamics of & Spells in Poverty
  - **Composition: Poverty is Mostly Working Poverty**
  - Inequality: Poverty Across Race, Sex and Life Cycle
  - Chapters Exemplifying Best Evidence for Political Theories

## **EXTRA SLIDES**

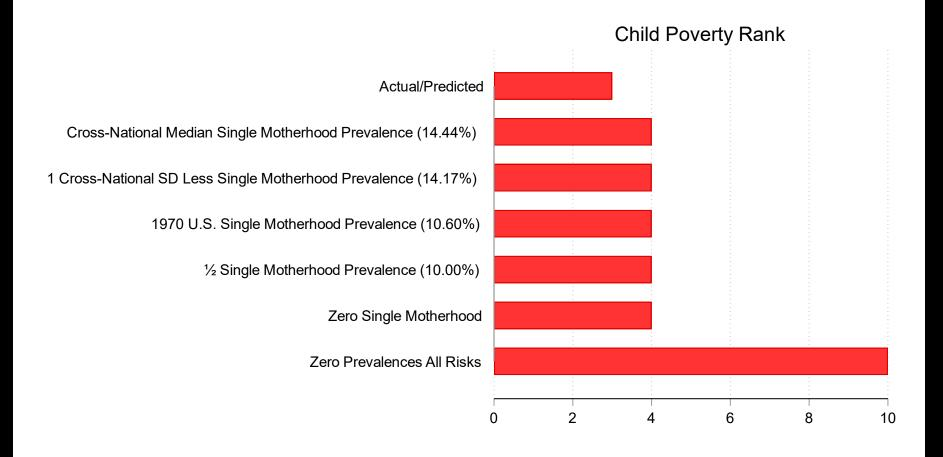
## "Culture of Poverty' Makes a Comeback" (NYT)

- Small, Harding & Lamont (Annals 2010):
  - "Rather than causing behavior, frames make it possible or likely."
  - "Explicitly explaining the behavior of low-income population in reference to cultural factors"
- Harding (2010): Poor Neighborhood Cultural Heterogeneity (i.e. "Diluted" and "Levels Expectations") -> Sexuality, Violence, & Education of Poor Adolescent Black Males (-> Poverty)
  - Boys in poor neighborhoods are presented with many negative role models"; "Adolescent boys who have little or no relationship with their fathers, the norm in poor neighborhoods, are particularly susceptible to the influence of older peers"; "The boys [in poor neighborhoods] approach romantic relationships with a great deal of distrust."

#### **Culture Is Always a Bad Explanation**

- Older Critiques of Culture Largely Ignored
  - Massey (2010): "We've finally reached the stage where people aren't afraid of being politically incorrect."
  - Small (2010): "New generation of scholars without the baggage of that debate."
- Scripts/Schema/Frames" Vocabulary (vs. Values/Norms) Does NOT Change Basic Argument:
  - Heterogeneity = Mix of Good & Bad (Not Homogenously Good) = Greater Ratio of (Bad/Good) = More Bad
  - Only Mechanism from Culture -> Poverty is Behavior
  - Necessarily Theory of Poor Having Behavior Deficit
- But, Behaviors: (a) Are Unreliable Predictor, (b) Cannot Explain Systemically High Poverty, (c) Effects Can Be Moderated & Are Small

### What Would U.S. Child Poverty <u>RANK</u> Be <u>Among 30</u> Rich Democracies With Counterfactual Prevalences?



#### What Would Happen to US Poverty with Cross-National Median Prevalences or Penalties?

